## Master Maths 9 Worksheet 54 Enlargements and Reductions

Name:

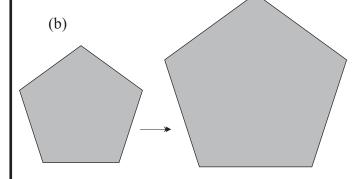
1. Find the scale factors in the following enlargements and reductions by measuring and comparing equivalent dimensions.

(a)

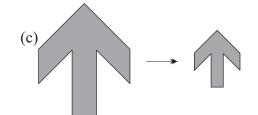




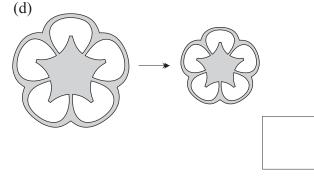






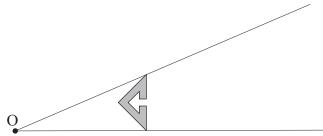






2. Use projection lines to draw the shape below enlarged by a factor of 2.

Two of the projection lines are drawn.



**3.** Locate an appropriate position of point O from which projection lines can be drawn to redraw the shape below enlarged by a factor of 3. Draw the enlarged version of this shape.

